


467 Series 0603 Fast-Acting Fuse











Agency Approvals

	AGENCY	AGENCY FILE NUMBER	AMPERE RANGE		
	71	E10480	0.250A - 5A		
,	® .	29862	0.250A - 5A		

Electrical Characteristics for Series

% of Ampere Rating	Opening Time at 25°C		
100%	4 hours, Minimum		
200%	5 sec., Maximum		
300%	0.2 sec., Maximum		

Additional Information







Description

The 467 Series Fast-Acting Surface Mount Fuse (SMF) is an ultra small (0603 size) thin-film device designed for secondary protection of circuits used in space constrained applications such as hand-held portable electronic devices. This series is 100% lead-free and meets the requirements of the RoHS directive. New Halogen-Free 467 Series fuses are available-to order use the "HF" suffix. See Part Numbering section for additional information..

Features

- Compatible with leadfree solders and higher temperature profiles
- High performance materials provide improved . Mounting pad and performance in elevated ambient temperature applications
- Marked on top surface with code to allow amp rating identification without testing
- Low profile for height sensitive applications
- Flat top surface for pickand-place operations

- Element covering material is resistant to industry standard cleaning operations
- electrical performance is identical to Littelfuse 431 and 434 Series products
- Halogen free, Lead-free and RoHS compliant

Applications

Secondary protection for space constrained applications:

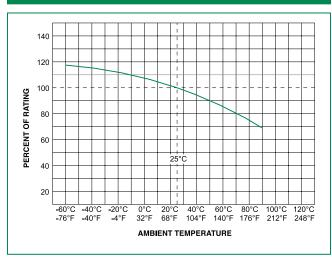
- Cell phones
- DVD players
- · Battery packs
- · Hard disk drives.
- Digital cameras

Electrical Specifications by Item									
Ampere	Δ	Max	lusta municipalita m	Nominal Cold	Nominal	Nom	Nom Power	Agency Approvals	
Rating (A)	Amp Code	Voltage Rating (V)	Interrupting Rating	Resistance (Ohms)	Melting I ² t (A ² sec)	Voltage Drop (mV)	Dissipation (W)	<i>91</i>	® .
0.250	.250	32		0.5650	0.0014	158.56	0.0396	x	X
0.375	.375	32	50A @32V AC/DC	0.3000	0.0035	128.03	0.0480	×	X
0.500	.500	32		0.1870	0.0087	138.50	0.0693	x	X
0.750	.750	32		0.1170	0.0171	123.30	0.0925	×	X
1.00	001.	32		0.0700	0.0212	67.40	0.0674	x	X
1.25	1.25	32	35A @32V AC/DC	0.0510	0.0518	84.32	0.1054	×	X
1.50	01.5	32	13A @65V DC	0.0385	0.0766	71.60	0.1074	×	X
1.75	1.75	32		0.0310	0.0903	78.75	0.1378	×	X
2.00	002.	32		0.0280	0.1891	78.22	0.1564	x	X
2.50	02.5	32		0.0210	0.2066	76.10	0.1903	x	X
3.00	003.	32	35A @32V AC/DC	0.0170	0.2403	75.04	0.2251	X	X
3.50	03.5	32		0.0139	0.4306	65.30	0.2286	х	х
4.00	004.	32		0.0118	0.8410	63.10	0.2524	x	X
5.00	005.	32		0.0089	0.9000	61.20	0.3060	х	Х

^{1.} Measured at 10% of rated current, 25°C. 2. Measured at rated voltage.



Temperature Rerating Curve



Noto:

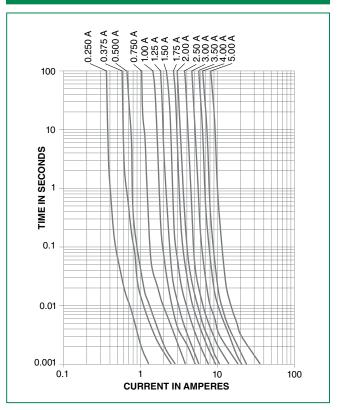
 Rerating depicted in this curve is in addition to the standard derating of 25% for continuous operation.

Example:

For continuous operation at 70 degrees celsius, the fuse should be derated as follows: I = $(0.75)(0.80)I_{BAT} = (0.60)I_{BAT}$

The temperature derating curve represents the nominal conditions. For questions about temperature derating curve, please consult Littelfuse technical support for assistance.

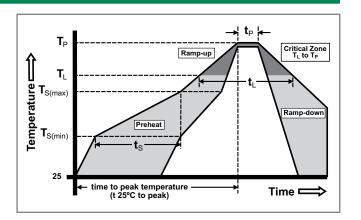
Average Time Current Curves



Soldering Parameters

Reflow Co	ndition	Pb – Free assembly		
	-Temperature Min (T _{s(min)})	150°C		
Pre Heat	-Temperature Max (T _{s(max)})	200°C		
	-Time (Min to Max) (t _s)	60 – 180 secs		
Average ra	amp up rate (Liquidus Temp ık	5°C/second max		
T _{S(max)} to T	- Ramp-up Rate	5°C/second max		
Doflow	-Temperature (T _L) (Liquidus)	217°C		
Reflow	-Temperature (t _L)	60 – 150 seconds		
PeakTemp	perature (T _P)	250+0/-5 °C		
Time with	in 5°C of actual peak ure (t _p)	20 – 40 seconds		
Ramp-dov	vn Rate	5°C/second max		
Time 25°C	to peakTemperature (T _P)	8 minutes Max.		
Do not exc	ceed	260°C		





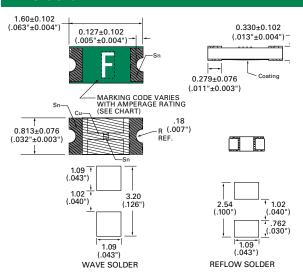
Surface Mount Fuses

Product Characteristics

Materials	Body: Advanced High Temperature Substrate Terminations: 100% Tin over Nickel over Copper Element Cover Coat: Conformal Coating		
Operating Temperature	– 55°C to 90°C. Consult temperature re-rating curve chart. For operation above 90°C contact Littelfuse.		
Humidity	MIL-STD-202, Method 103, Condition D		

Thermal Shock	Withstands 5 cycles of – 55°C to 125°C		
Vibration	Per MIL-STD-202		
Insulation Resistance (After Opening)	Greater than 10,000 ohms.		
Resistance to Soldering Heat	MIL-STD-202, Method 210, Condition D		

Dimensions



Part Marking System

Amp Code	Marking Code
.250	D
.375	E
.500	F
.750	G
001.	Н
1.25	J
01.5	К
1.75	L

Amp Code	Marking Code
002.	N
02.5	0
003.	P
03.5	R
004.	S
005.	Т

Packaging

Packaging	Packaging	Quantity	Quantity &
Option	Specification		Packaging Code
8mm Tape and Reel	EIA-481 Rev. D (IEC 60286, part 3)	5000	NR

Part Numbering System

<u>0467002.NRHF</u>

SERIES -

AMP Code

The dot is positioned before the Packaging Suffix with whole ratings and within the numbering sequence for fractional ratings. Refer to Amp Code column in the Electrical Specifications table.

PACKAGING Code

NR = Tape and Reel, 5000 pcs

'HF' SUFFIX HALOGEN FREE ITEM

Example:

1.5 amp product is 0467**01.5**NRHF (2 amp product shown above).

Disclaimer Notice - Littelfuse products are not designed for, and shall not be used for, any purpose (including, without limitation, automotive, military, aerospace, medical, life-saving, life-sustaining or nuclear facility applications, devices intended for surgical implant into the body, or any other application in which the failure or lack of desired operation of the product may result in personal injury, death, or property damage) other than those expressly set forth in applicable Littelfuse product documentation. Warranties granted by Littelfuse shall be deemed void for products used for any purpose not expressly set forth in applicable Littelfuse documentation. Littelfuse shall not be liable for any claims or damages arising out of products used in applications not expressly intended by Littelfuse as set forth in applicable Littelfuse documentation. The sale and use of Littelfuse products is subject to Littelfuse Terms and Conditions of Sale, unless otherwise agreed by Littelfuse. Information furnished is believed to be accurate and reliable. However, users should independently evaluate the suitability of and test each product selected for their own applications. Littelfuse products are not designed for, and may not be used in, all applications. Read complete Disclaimer Notice at www.littelfuse.com/disclaimer-electronics.