

### 10-mm carbon / cermet through-hole potentiometer

The PT-10 and PTC-10 potentiometers offer control where frequent adjustment is required. The shaftless design allows for employment of different engagement mechanisms, such as a customized shaft, a motor control or a human interface adjustment. This potentiometer can also control variable outputs including frequency, change in motor speed or volume.





- ► Excellent performance (up to 3% linearity)
- ► Carbon or cermet resistive element
- ▶ Up to 16 mechanical detents for tactile feedback
- ▶ Up to 100.000 life cycles
- ▶ IP54 protection
- ▶ Magazine packaging for automatic insertion available
- ▶ Polyester / Alumina substrate
- ▶ Wiper positioned at initial, 50% or fully clockwise
- ▶ Loose and assembled shaft and knobs
- Linear, logarithmic and antilogarithmic tapers
- ► Self extinguishable plastic (UL 94V-0) available
- ▶ SPDT switch and low torque version available



► Embossed tape packaging









### **ELECTRICAL SPECIFICATIONS**

	PT-10	PTC-10					
Taper <sup>1</sup>	Lin, Log, Alog						
Range of values <sup>1</sup> Lin Log, Alog	[Decad. 1.0 - 2.0 - 2.2 - 2.5 - 4.7 - 5.0] $100\Omega \le Rn \le 5M\Omega$ $1K\Omega \le Rn \le 5M\Omega$						
Tolerance <sup>1</sup> $100\Omega \le Rn \le 1M\Omega$ $1M\Omega < Rn \le 5M\Omega$	± 20% ± 30%						
Max. Voltage Lin Log, Alog	200 VDC 100 VDC						
Nominal power Lin Log, Alog	50°C (122°F) 0.15 W 0.07 W	70°C (158°F) 0.33 W 0.17 W					
Residual resistance <sup>1</sup>	≤ 0.5% Rn (5Ω min.)						
Equivalent noise resistance	≤ 3% Rn (3Ω min.)						
Operating temperature	-25°C to +70°C <sup>2</sup> (-13°F to + 158°F)	-40°C to +90°C <sup>3</sup> (-40°F to + 194°F)					

 $<sup>1\ \</sup> Others\ available\ on\ request;\ 2\ Up\ to\ 85^\circ C\ depending\ on\ application.;\ 3\ +120^\circ C/+248^\circ F\ upon\ request$ 

### **APPLICATIONS**

- ► Appliance program selection
- ► Thermostat adjustment
- ► Timer and control relays
- ► Consumer electronics
- ▶ Power tool controls
- ► Test and measurement equipment



# 10-mm carbon / cermet through-hole potentiometer

### **MECHANICAL SPECIFICATIONS**

	PT-10	PTC-10				
Mechanical rotation angle <sup>1</sup>	235° ± 5°					
Electrical rotation angle <sup>1</sup>	220° ± 20°					
Torque Rotational Stop	0.4 to 2 Ncm (0.6 to 2.7 in-oz) > 5 Ncm (>7 in-oz)					
Push-pull force over the rotor	> 49N					
Life <sup>2</sup>	Up to 100k cycles	Up to 10k cycles				

<sup>1</sup> Endless rotation available: ST-10; 2 Others check availability

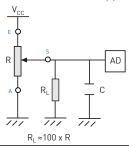
### **ENVIRONMENTAL TESTING**

	Test method (CEI 393-1)	PT-10 ΔR(%)- Piher typical test results	PTC-10 ΔR(%) - Piher typical test results
Electrical life	1.000h at 50°C; 0.15W 1.000h at 70°C; 0.33W	±5% n/a	n/a ±2%
Mechanical life	1000 cycles at 10 to 15 cpm	±3 % (Rn < 1M )	±2%
Temperature coefficient	-25°C; +70°C -40°C; +90°C	±300 ppm/°C (Rn < 100K) n/a	n/a ±100 ppm/°C
Thermal cycling	16h at 85°C and 2h at -25°C 16h at 90°C and 2h at -40°C	±2.5% n/a	n/a ±2%
Damp heat	500h at 40°C and 95% relative humidity (RH)	±5%	±2%
Vibration	2h each plane at 10Hz - 55Hz	±2%	±2%
Storage	6 month at 23°C ±2°C and 50% RH	±2.5%	±2%

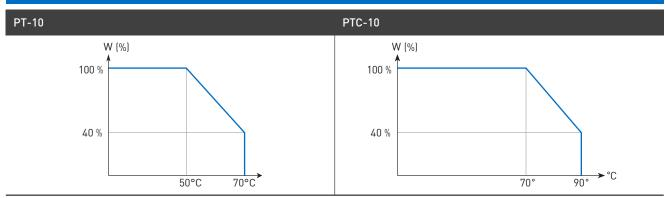
Out of range values may not comply with these results. Standard test conditions: temperature:23°C ±2°C and 45% to 70% RH

### **RECOMMENDED CONNECTIONS**

Recommended connection circuit for a position sensor or control application (voltage divider circuit electronic design).



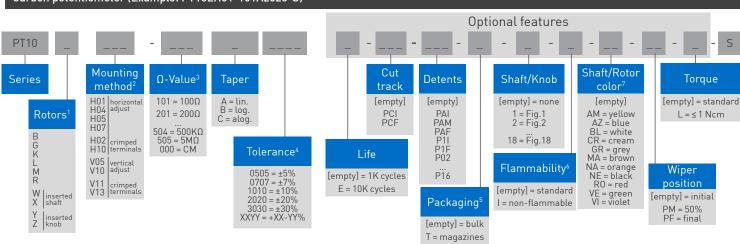
### **POWER RATING CURVE**



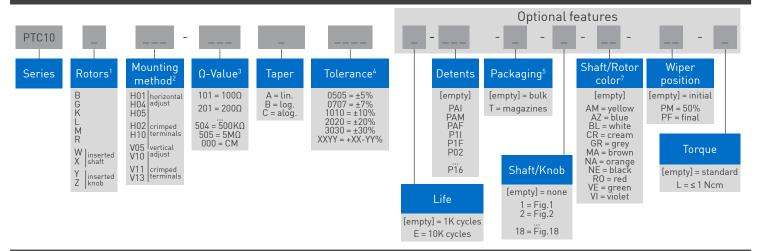
### 10-mm carbon / cermet through-hole potentiometer

### HOW TO ORDER

### Carbon potentiometer (Example: PT10LH01-101A2020-S)



### Cermet potentiometer (Example: PTC10LH01-101A2020)



- 1. Rotors: "Z" adjustment only available on "H"-mounting versions. Rotor "G" only available in purple (shaft/rotor color "VI")
- 2. Mounting method: V05", "H07" terminals material: brass.
- 3. Ω- Value: XXX First two digits of Ω-value

XXX - Number of zeros

000 = CM = switch SPDT version



- 4. Tolerance: for custom tolerance please check availability: info@piher.net
- 5. Packaging: available options depend on mounting method, see "available packaging option" below. Embossed tape packaging on request.
- 6. Non-flammable according to UL 94V-0: housing, rotor and shaft. PTC-10 made of non-flammable material by standard.
- 7. Without knob or shaft: only the rotor. With knob or shaft: only the knob/shaft.

### ORDER CODE EXAMPLES

### PT10LH01-103A2020-S

10mm carbon potentiometer with rotor "L" (arrow shape), H01 mounting method (horizontal adjustment), 10K value, linear taper and 20% resistive tolerance.

### PTC10WV05-104A1010-9-NE

10mm cermet potentiometer with rotor "W" (pre-inserted shaft), V05 mounting method (vertical adjustment), 100K resistive value, linear taper, 10% resistive tolerance and black shaft.

# 10-mm carbon / cermet through-hole potentiometer

STANDARD CONFIGURATION									
	PT-10	PTC-10							
Life	1.000 cycles								
Cut track	no	n/a							
Detents	none								
Packaging	bulk								
Shaft/thumb wheel	none								
Non-flammability	no	yes							
Housing color	black	cream							
Rotor color	white	cream							
Wiper Position	initial								
Torque	0.4 to 2 Ncm								
Linearity	not controlled								

### **ROTORS**

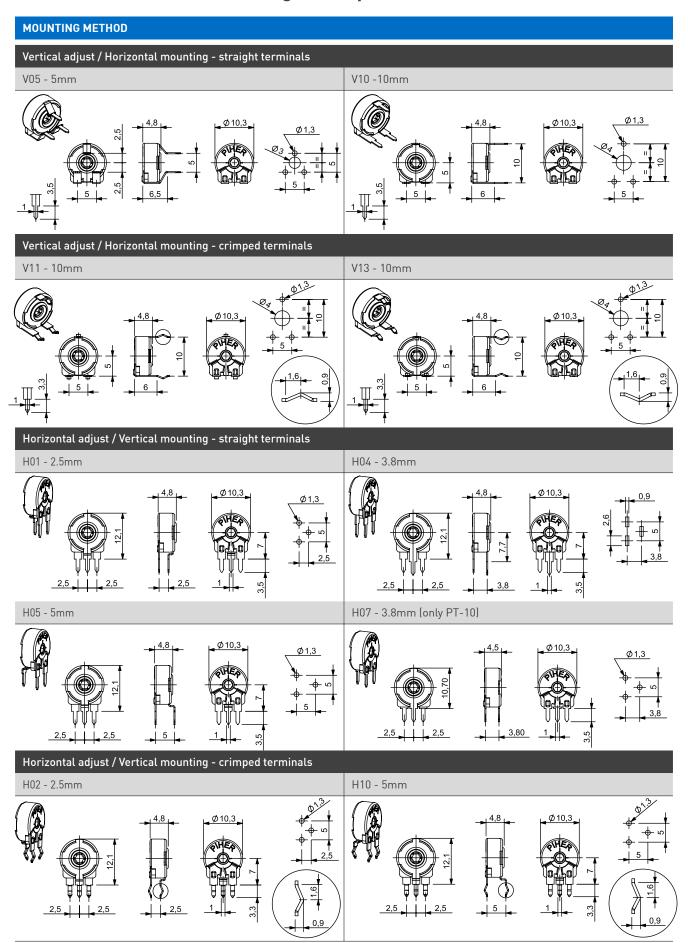
Without shaft or knob					
L Screwdriver	M Hexagonal	G Hexagonal	K Cross slot	R	В
8,0		2	Ø2,2	Ø2	551,80

With inserted shaft		With inserted knob / thumbwheel					
X Adjustable from collector side	W Adjustable from terminal side	Y Adjustable from terminal side Default knob is Fig. 5 - Ref. 5034	Z Adjustable from collector side Default knob is Fig. 5 - Ref. 5034				
		0,8	0,8				

Default delivery is at initial position. Wipers are shown positioned at 50% for the picture.



# 10-mm carbon / cermet through-hole potentiometer



## 10-mm carbon / cermet through-hole potentiometer

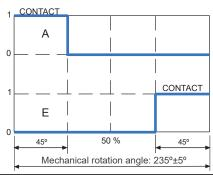
STANDA	STANDARD RESISTANCE-VALUES AND TOLERANCES																												
Resistance $\boldsymbol{\Omega}$	100	200	220	250	470	500	1K	2K	2.2K	2.5K	4.7K	5K	10K	20K	22K	25K	47K	50K	100K	200K	220K	250K	470K	500K	1M	2M	2.5M	4.7M	5M
Order Code	101	201	221	251	471	501	102	202	222	252	472	502	103	203	223	253	473	503	104	204	224	254	474	504	105	205	255	475	505
Tolerance		20%											30	)%															

### SWITCH VERSIONS AVAILABLE WITH OR WITHOUT DETENTS

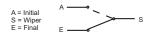
A80 Switch code

Switch standard specification

A80 Switch code



Power rating: 24V / 15mA ON position resistance:  $\leq 5\Omega$  Insulation resistance:  $\geq$  30M $\Omega$ 



Contact Piher Sensing Systems for ordering information.

### **TAPERS**

Standard

Example: special custom taper

A = Linear
B = Log.
C = Alog.

For more information on custom tapers contact Piher Sensing Systems.

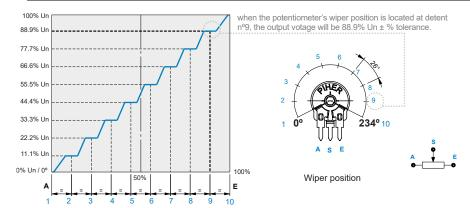
# CUT TRACKS (OPEN CIRCUIT DESIGN) PCF CCW on-off (A) Cut track at the beginning of travel. CW on-off (E) A E A S E A E

Other configurations available upon request. Cut Track not available for PTC-10.

### 10-mm carbon / cermet through-hole potentiometer

DETENTS										
PAM	P1i	P1F	P02	P03	P04	P05	P06			
			<b>X</b>		XX	***	***			
P07	P08	P09	P10	P11	P12	P13	P16			
***	****	***	****	****	*****	******	美			
P.	Al	PI	D	PF	-D	PAF				
Wiper position B	В	A			A	Wiper position				
(wiper po	sitioned at initial)		A = 26°	(wiper positioned at final)						
	<ul> <li>Relative detent positions along total mechanical travel</li> </ul>									

### STEPPED OUTPUTS / CONSTANT VALUE ZONES



Contact Piher Sensing Systems for ordering information.

### **IMPROVED REPEATABILITY**

Constant value zones can be combined with strategically located mechanical detents to provide exact alignment between the electrical output (flat areas) and the mechanical detent position. This provides clear mechanical positions that are not only repeatable, but perfectly aligned electrical outputs at each of the (detent) angles. The detents also prevent output values from changing due to vibration or accidental rotor movements.

The result is a higher level of precision in controlling lighting, temperature, motor or other electronic control systems.

Standard mechanical life is 500 cycles.
Long life versions are available upon request and have the following characteristics at Ta: Potentiometers with 1 to 3 detents up to 10K cycles; Potentiometers with 4 and more detents up to 5K cycles
Please consult Piher Sensing Systems if unique non-overlapping values at each detent position or LOG/ALOG tapers are required.
Different output voltage values can be matched at each detent position (see next section).
Detent torque can vary from 1.2 to 2.5 times the standard potentiometer torque.
For VO5 mounting: check availability.
For more than 16 detents versions please contact Piher Sensing Systems.

# 10-mm carbon / cermet through-hole potentiometer

### **PACKAGING**

### Bulk



Without shaft: 1000 units per box With Thumbweel: 800 units per box With shaft: 400 units per box

Dimensions (mm): 185x85x80

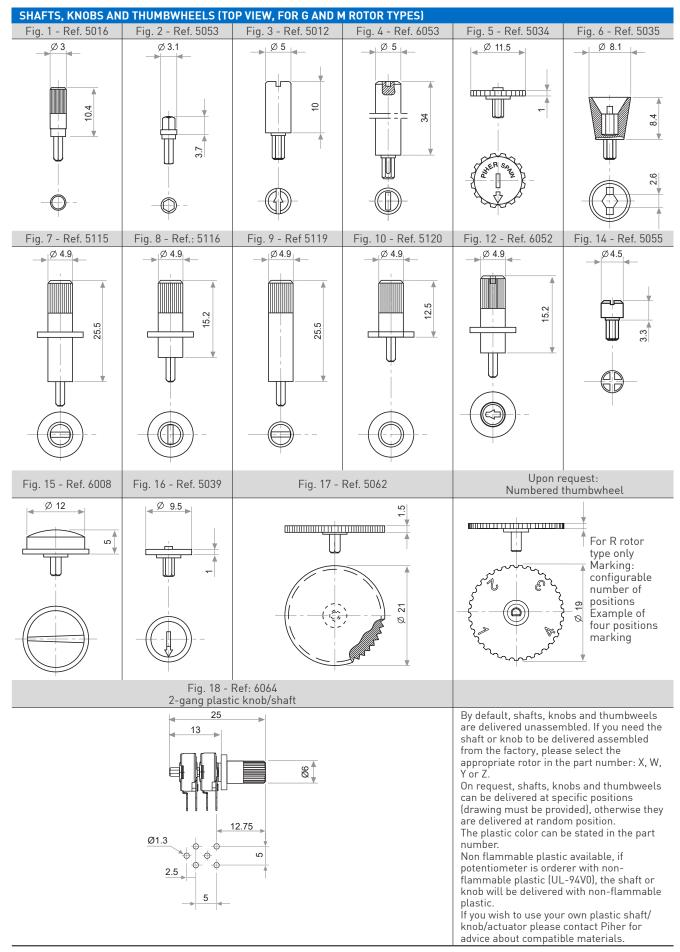
Magazine for automatic insertion (50 units)	
Horizontal adjust	Vertical adjust
7.6 540 +1.5	540 +1.5

### **AVAILABLE PACKAGING OPTIONS**

Mounting Type	Terminal Style	Mounting Method	Bulk	Magazine
		H01	х	х
	C+:	H04	х	х
Harizantal adivat	Straight	H05	х	х
Horizontal adjust		H07	х	х
	Caireanad	H02	х	х
	Crimped	H10	х	
	Ctuaimht	V05	х	
Vertical adjust	Straight	V10	х	х
Vertical adjust	Crimped	V11	х	х
	Crimped	V13	х	

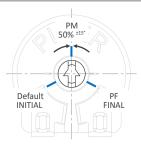
Rotor Type X, W, Y, Z only in bulk packaging. Embossed tape packaging on request.

# 10-mm carbon / cermet through-hole potentiometer



# 10-mm carbon / cermet through-hole potentiometer

### **POSITIONING**



Wiper positioning on initial position is standard. Special delivery positions available on request.

### **OUR ADVANTAGE**

- ▶ Leading-edge innovative position sensing solutions
  - Contactless (Hall-effect and Inductive Technology)
  - Contacting (Potentiometers, Printed Electronics)
- ► Engineering design-in support
- ▶ All our products can be customized to fit target application and customer requirement
- ▶ Capability to move seamlessly from development to true high-volume production
- ▶ A global footprint with global engineering and commercial support
- ▶ One-stop shop not limited to position sensors (temperature, pressure, gas,...) through group collaboration
- ▶ Flexibility and entrepreneurship of a medium-sized company with the backing of Amphenol Corporation









Please always use the latest updated datasheets and 3D models published on our website.

Disclaimer:
The product information in this catalog is for reference purposes. Please consult for the most up to date and accurate design information.
Piher Sensors & Controls S.A., its affiliates, agents, and employees, and all persons acting on its or their behalf (collectively, "Piher"), disclaim any and all liability for any errors, inaccuracies or incompleteness contained herein or in any other disclosure relating to any product described herein or behalf (sold in the liability arising out of the use or application of any product described herein or any information provided herein to the maximum extent permitted by law. The product specifications do not expand or otherwise modify Piher's terms and conditions of sale, including but not limited to the warranty expressed therein, which

### **CONTACT**

**Piher Sensing Systems** Polígono Industrial Municipal Vial T2, Nº22 31500 Tudela Spain

### sales@piher.net

+34 948 820 450 Europe: Americas: +1 636 251 0855 Asia Pacific: +65 9641 8886 +91 9538 686 586 India: