

#### **General Description**

The iW7038 is a 16-channel, internal current sink, high precision, LED backlighting driver for high dynamic range (HDR) LCD TVs, monitors and notebook displays.

It combines adaptive DC/DC or AC/DC feedback control together with Dialog's patented **BroadLED**™ digital adaptive switch mode technology to enable the best system efficiency and thermal performance.

The iW7038 also offers Dialog's *AnyMode*<sup>™</sup> comprehensive dimming control, which includes head/tail/center mode PWM alignments to reduce motion blur. Additionally, it supports 13-bit PWM dimming and 11-bit analog dimming to improve contrast ratio in HDR applications.

Full protections are included, including built-in LED open/short detection and protection during both start-up and normal operation.

#### **Key Features**

- 16 channel LED driver
- Internal current sink MOSFETs
- External current sense resisters
- Single power supply, 12V (9V to 16V range) 50V max. output voltage
- 200mA x 100% duty x 16ch output current capability, support 2 channel grouping
- 13-bit max PWM dimming
  - □ range from 0% to 99.9%
  - □ 1μs min. PWM output pulse
  - Programmable output slew rate for EMI control (0.35μs/0.70μs/1μs)
- Enhanced pure digital **BroadLED**<sup>TM</sup> mode
- 11-bit global or 9 bit independent analog dimming
- LED current and PWM duty update both synchronized to VSYNC
- 46Hz to 32kHz VSYNC input, 46Hz to 32KHz PWM output

- Adaptive external DC/DC or AC/DC feedback control to optimize system power efficiency
- PWM-generator clock
  - □ HSYNC (up to 22MHz)
  - □ PLL (20MHz)
  - □ Internal OSC (10MHz)
- 16MHz Max SPI with Daisy chain
- Optional Key registers write protection with password, and optional data packet CRC/checksum for noisy SPI interface Programmable LED open/short detection threshold and protection
- High temperature shutdown and auto recovery
- Fault interrupt output (open drain, need external pull up)
- HBM +/- 2kV JESD22-A114 -20 at all pins
- -20 to +85°C operating ambient temperature range
- 145°C max. operating junction temperature
- Package: 7mm x 7mm QFN48 with EP, 0.5mm pin pitch

### **Applications**

- HDR LCD TV
- HDR LCD Monitor

- HDR NB display
- Automobile Display



### **System Diagram**

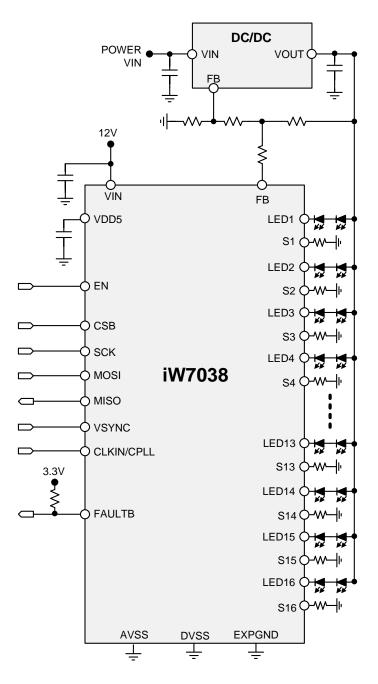


Figure 1.1: System Diagram



#### **Pinout**

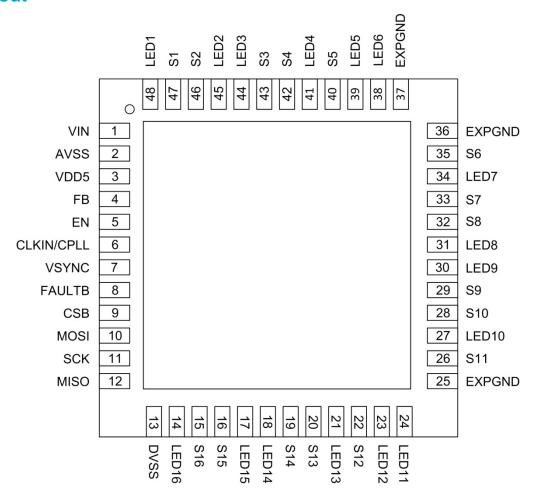


Figure 1.2: Connection Diagram

**Table 1: Pin Description** 

Pin #	Pin Name	Type (Table 2)	Description
1	VIN	Al	Power supply. Connect 4.7µF capacitor to AVSS.
2	AVSS	GND	GND.
3	VDD5	AIO	5V LDO compensation Pin.
			Need a $\geq 4.7 \mu F$ ceramic cap for decoupling. Recommended ESR range of $50 m\Omega$ to $350 m\Omega$ .
4	FB	AIO	Analog DAC output interface with external AC/DC or DC/DC converter for LED strings.
5	EN	DI	Chip enable.
6	CLKIN/CPLL	DI/AI	PLL compensation input/External clock in.
7	VSYNC	DI	VSYNC clock input in SPI dimming mode
8	FAULTB	DO	Fault status (Active Low) - Open drain.
9	CSB	DI	chip select input for SPI slave . Active LOW.



Pin #	Pin Name	Type (Table 2)	Description	
10	MOSI	DI	Master output, slave input for SPI.	
11	SCK	DI	Serial clock input for SPI.	
12	MISO	DO	Master input, slave output for SPI.	
13	DVSS	GND	GND.	
14	LED16	Al	LED cathode connection for string 16.	
15	S16	AO	Source of internal MOSFET, connect to sense resistor.	
16	S15	AO	Source of internal MOSFET, connect to sense resistor.	
17	LED15	Al	LED cathode connection for string 15.	
18	LED14	Al	LED cathode connection for string 14.	
19	S14	AO	Source of internal MOSFET, connect to sense resistor.	
20	S13	AO	Source of internal MOSFET, connect to sense resistor.	
21	LED13	Al	LED cathode connection for string 13.	
22	S12	AO	Source of internal MOSFET, connect to sense resistor.	
23	LED12	Al	LED cathode connection for string 12.	
24	LED11	Al	LED cathode connection for string 11.	
25	EXPGND	GND	Exposed PAD for LED driver, connect to GND.	
26	S11	AO	Source of internal MOSFET, connect to sense resistor.	
27	LED10	Al	LED cathode connection for string 10.	
28	S10	AO	Source of internal MOSFET, connect to sense resistor	
29	S9	AO	Source of internal MOSFET, connect to sense resiste	
30	LED9	Al	LED cathode connection for string 9.	
31	LED8	AI	LED cathode connection for string 8.	
32	S8	AO	Source of internal MOSFET, connect to sense resistor.	
33	S7	AO	Source of internal MOSFET, connect to sense resistor.	
34	LED7	Al	LED cathode connection for string 7.	
35	S6	AO	Source of internal MOSFET, connect to sense resistor.	
36	EXPGND	GND	Exposed PAD for LED driver, connect to GND.	
37	EXPGND	GND	Exposed PAD for LED driver, connect to GND.	
38	LED6	Al	LED cathode connection for string 6.	
39	LED5	Al	LED cathode connection for string 5.	
40	S5	AO	Source of internal MOSFET, connect to sense resistor.	
41	LED4	Al	LED cathode connection for string 4.	
42	S4	AO	Source of internal MOSFET, connect to sense resistor.	
43	S3	AO	Source of internal MOSFET, connect to sense resistor.	
44	LED3	Al	LED cathode connection for string 3.	
45	LED2	Al	LED cathode connection for string 2.	
46	S2	AO	Source of internal MOSFET, connect to sense resistor.	
47	S1	AO	Source of internal MOSFET, connect to sense resistor.	
48	LED1	Al	LED cathode connection for string 1.	



**Table 2: Pin Type Definition** 

Pin type	Description	Pin type	Description
DI	Digital Input	Al	Analog Input
DO	Digital Output	AO	Analog Output
DIO	Digital Input/Output	AIO	Analog Input/Output

#### 1. Absolute Maximum Ratings

**Table 3: Absolute Maximum Ratings** 

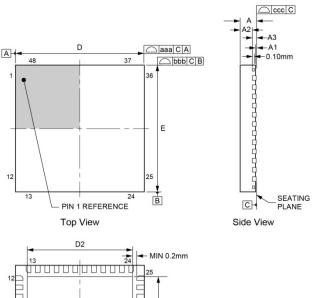
Symbol	Parameter	Min	Max	Unit
VIN	VIN supply voltage	-0.3	20	V
VDD5	5V LDO output	-0.3	7	V
GND pins (AVSS, DVSS, EXPGND)	Ground pins	-0.3	0.3	V
LEDn(LED1~LED16)	LEDn pin voltage	-0.3	50	V
Sn(S1~S16)	Internal MOSFET source pins	-0.3	7	V
Other low voltage pins (CSB, SCK, MISO, MOSI, VSYNC, CLKIN/CPLL, EN, FAULTB, FB)	Digital logic I/O pins and voltage feedback pins	-0.3	7	V
Maximum Operating Junction temperature		-40	150	°C
Storage temperature		-40	150	°C
Latch-up current	JESD78D	-100	+100	mA
ESD level	JEDEC JESD22-A114 - HBM	-2000	+2000	V

Note 1 Stresses beyond those listed under "Absolute Maximum Ratings" may cause permanent damage to the device. These are stress ratings only, so functional operation of the device at these or any other conditions beyond those indicated in the operational sections of the specification are not implied. Exposure to absolute maximum rating conditions for extended periods may affect device reliability.



#### 2. Package Information

48-Lead QFN Package (7mm x 7mm)



	MILLIMETERS			INCHES		
	MIN	NOM	MAX	MIN	NOM	MAX
Α	0.80	0.85	0.90	0.031	0.033	0.035
Α1	0.00	0.035	0.05	0.000	0.001	0.002
A2	0.60	0.65	0.67	0.024	0.026	0.026
АЗ	0.203 REF			0.008 RE		
b	0.20	0.25	0.30	0.008	0.010	0.012
D	6.90	7.00	7.10	0.272	0.276	0.280
D2	5.60	5.75	5.90	0.220	0.026	0.232
Е	6.90	7.00	7.10	0.272	0.276	0.280
E2	5.60	5.75	5.90	0.220	0.226	0.232
е	0.50 BSC			0.020 BSC		
L	0.30	0.40	0.50	0.012	0.016	0.020
	Tolerances of Form and Position					
aaa	0.10			0.004		
bbb	0.10			0.004		
ссс	0.08			0.003		

25 12 12 12 12 13 148 10.10@IAB Bottom View

Controlling dimensions are in millimeters; inch dimensions are for reference only.

Package warpage max. 0.08mm.

Package is IPC/JEDEC Std 020D Moisture Sensitivity Level 3.

This product is RoHS compliant and Halide free.

Compliant to JEDEC Standard MO-220.

Figure 2.1: 48-Lead 7mm x 7mm QFN Package Outline Drawing

### 3. Ordering Information

Part Number	Package	Description
iW7038-00-QFN4	QFN-7mm x 7mm 48L	Tape & Reel <sup>1</sup>

**Note 1** Tape & Reel packing quantity is 4,000/reel. Minimum ordering quantity is 4,000.



#### **Disclaimer**

Information in this document is believed to be accurate and reliable. However, Dialog Semiconductor does not give any representations or warranties, expressed or implied, as to the accuracy or completeness of such information. Dialog Semiconductor furthermore takes no responsibility whatsoever for the content in this document if provided by any information source outside of Dialog Semiconductor.

Dialog Semiconductor reserves the right to change without notice the information published in this document, including without limitation the specification and the design of the related semiconductor products, software and applications.

Applications, software, and semiconductor products described in this document are for illustrative purposes only. Dialog Semiconductor makes no representation or warranty that such applications, software and semiconductor products will be suitable for the specified use without further testing or modification. Unless otherwise agreed in writing, such testing or modification is the sole responsibility of the customer and Dialog Semiconductor excludes all liability in this respect.

Customer notes that nothing in this document may be construed as a license for customer to use the Dialog Semiconductor products, software and applications referred to in this document. Such license must be separately sought by customer with Dialog Semiconductor.

All use of Dialog Semiconductor products, software and applications referred to in this document are subject to Dialog Semiconductor's Standard Terms and Conditions of Sale, available on the company website (www.dialog-semiconductor.com) unless otherwise stated.

Dialog and the Dialog logo are trademarks of Dialog Semiconductor plc or its subsidiaries. All other product or service names are the property of their respective owners.

© 2018 Dialog Semiconductor. All rights reserved.

#### **RoHS Compliance**

Dialog Semiconductor's suppliers certify that its products are in compliance with the requirements of Directive 2011/65/EU of the European Parliament on the restriction of the use of certain hazardous substances in electrical and electronic equipment. RoHS certificates from our suppliers are available on request.

#### **Contacting Dialog Semiconductor**

United Kingdom (Headquarters)

Dialog Semiconductor (UK) LTD Phone: +44 1793 757700

Germany

Dialog Semiconductor GmbH Phone: +49 7021 805-0

The Netherlands

Dialog Semiconductor B.V. Phone: +31 73 640 8822 North America

Dialog Semiconductor Inc. Phone: +1 408 845 8500

Japan

Dialog Semiconductor K. K. Phone: +81 3 5769 5100

Taiwan

Dialog Semiconductor Taiwan Phone: +886 281 786 222 Hong Kong

Dialog Semiconductor Hong Kong Phone: +852 2607 4271

Korea

Dialog Semiconductor Korea Phone: +82 2 3469 8200 China (Shenzhen)

Dialog Semiconductor China Phone: +86 755 2981 3669

China (Shanghai)

Dialog Semiconductor China Phone: +86 21 5424 9058