

Is Now Part of



ON Semiconductor®

To learn more about ON Semiconductor, please visit our website at <u>www.onsemi.com</u>

Please note: As part of the Fairchild Semiconductor integration, some of the Fairchild orderable part numbers will need to change in order to meet ON Semiconductor's system requirements. Since the ON Semiconductor product management systems do not have the ability to manage part nomenclature that utilizes an underscore (_), the underscore (_) in the Fairchild part numbers will be changed to a dash (-). This document may contain device numbers with an underscore (_). Please check the ON Semiconductor website to verify the updated device numbers. The most current and up-to-date ordering information can be found at www.onsemi.com. Please email any questions regarding the system integration to Fairchild_questions@onsemi.com.

ON Semiconductor and the ON Semiconductor logo are trademarks of Semiconductor Components Industries, LLC dba ON Semiconductor or its subsidiaries in the United States and/or other countries. ON Semiconductor owns the rights to a number of patents, trademarks, copyrights, trade secrets, and other intellectual property. A listing of ON Semiconductor's product/patent coverage may be accessed at www.onsemi.com/site/pdf/Patent-Marking.pdf. ON Semiconductor reserves the right to make changes without further notice to any products herein. ON Semiconductor makes no warranty, representation or guarantee regarding the suitability of its products for any particular purpose, nor does ON Semiconductor assume any liability arising out of the application or use of any product or circuit, and specifically disclaims any and all liability, including without limitation special, consequential or incidental damages. Buyer is responsible for its products and applications using ON Semiconductor data sheets and/or specifications can and do vary in different applications and actual performance may vary over time. All operating parameters, including "Typicals" must be validated for each customer application by customer's technical experts. ON Semiconductor does not convey any license under its patent rights of others. ON Semiconductor products are not designed, intended, or authorized for use as a critical component in life support systems or any FDA Class 3 medical devices or medical devices with a same or similar classification in a foreign jurisdiction or unavteries, and distributors harmless against all claims, costs, damages, and expenses, and reasonable attorney fees arising out or i, directly or indirectly, any claim of personal injury or death associated with such unintended or unauthorized use, even if such claim alleges that ON Semiconductor was negligent regarding the design or manufacture of the part. ON Semiconductor and is officers, employees, uniotificated use, even if such claim any manner.



SOT-223

Figure 2. PZT2222A Device Package

Features

- · This device is for use as a medium power amplifier and switch requiring collector currents up to 500mA.
- · Sourced from process 19.

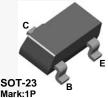


Figure 1. MMBT2222A Device Package

Ordering Information

Part Number	Top Mark	Package	Packing Method	
MMBT2222A	1P	SOT-23 3L	Tape and Reel	
PZT2222A	2222A	SOT-223 4L	Tape and Reel	

Absolute Maximum Ratings^{(1), (2)}

Stresses exceeding the absolute maximum ratings may damage the device. The device may not function or be operable above the recommended operating conditions and stressing the parts to these levels is not recommended. In addition, extended exposure to stresses above the recommended operating conditions may affect device reliability. The absolute maximum ratings are stress ratings only. Values are at $T_A = 25^{\circ}C$ unless otherwise noted.

Symbol	Parameter	Value	Unit
V _{CEO}	Collector-Emitter Voltage	40	V
V _{CBO}	Collector-Base Voltage	75	V
V _{EBO}	Emitter-Base Voltage	6.0	V
۱ _C	Collector Current	1.0	A
T _{STG}	Operating and Storage Junction Temperature Range	-55 to 150	°C

Note:

- 1. These rating are based on a maximum junction temperature of 150 °C.
- 2. These are steady-state limits. Fairchild Semiconductor should be consulted on applications involving pulsed or low-duty-cycle operation.

Thermal Characteristics

Values are at $T_A = 25^{\circ}C$ unless otherwise noted.

Symbol	Parameter	Ма	Unit	
	Falameter	MMBT2222A ⁽³⁾	PZT2222A ⁽⁴⁾	
р	Total Device Dissipation	350	1000	mW
P _D	Derate Above 25°C	2.8	8.0	mW/°C
$R_{ extsf{ heta}JA}$	Thermal Resistance, Junction to Ambient	357	125	°C/W

Notes:

3. Device is mounted on FR-4 PCB 1.6 inch x 1.6 inch x 0.06 inch.

4. Device is mounted on FR-4 PCB 36 mm x 18 mm x 1.5 mm, mounting pad for the collector lead minimum 6 cm².

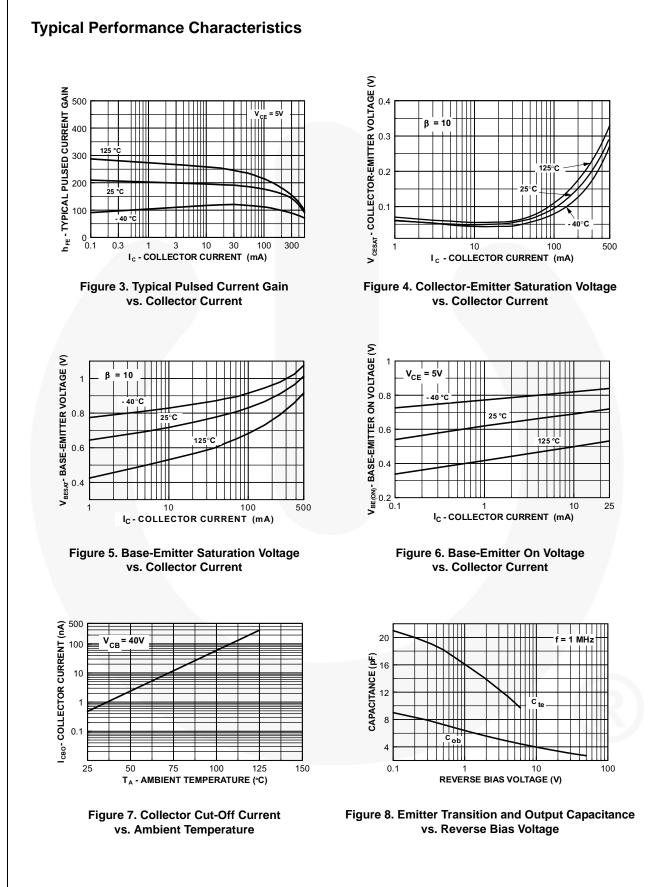
Electrical Characteristics

Values are at $T_A = 25^{\circ}C$ unless otherwise noted.

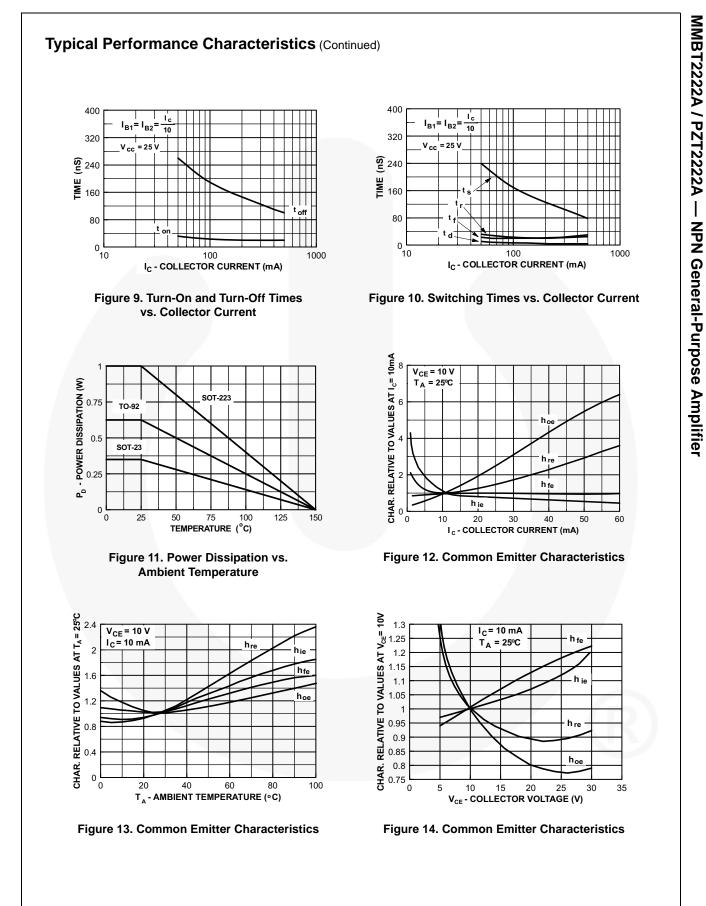
Symbol	Parameter	Conditions	Min.	Max.	Uni
Off Charact	eristics				
BV _{(BR)CEO}	Collector-Emitter Breakdown Voltage ⁽⁵⁾	I _C = 10 mA, I _B = 0	40		V
BV _{(BR)CBO}	Collector-Base Breakdown Voltage	$I_{C} = 10 \ \mu A, I_{E} = 0$	75		V
BV _{(BR)EBO}	Emitter-Base Breakdown Voltage	$I_{E} = 10 \ \mu A, I_{C} = 0$	6.0		V
I _{CEX}	Collector Cut-Off Current	$V_{CE} = 60 \text{ V}, V_{EB(off)} = 3.0 \text{ V}$		10	nA
I _{CBO}	Collector Cut-Off Current	$V_{CB} = 60 \text{ V}, \text{ I}_{E} = 0$		0.01	μA
		$V_{CB} = 60 \text{ V}, \text{ I}_{E} = 0, \text{ T}_{A} = 125^{\circ}\text{C}$		10	
I _{EBO}	Emitter Cut-Off Current	$V_{EB} = 3.0 \text{ V}, I_{C} = 0$		10	nA
I _{BL}	Base Cut-Off Current	$V_{CE} = 60 \text{ V}, V_{EB(off)} = 3.0 \text{ V}$		20	nA
On Characte	eristics				
		$I_{C} = 0.1 \text{ mA}, V_{CE} = 10 \text{ V}$	35		
		$I_{C} = 1.0 \text{ mA}, V_{CE} = 10 \text{ V}$	50		
		$I_{C} = 10 \text{ mA}, V_{CE} = 10 \text{ V}$	75		
h _{FE}	DC Current Gain	$I_{C} = 10 \text{ mA}, V_{CE} = 10 \text{ V}, T_{A} = -55^{\circ}\text{C}$	35		
		$I_{C} = 150 \text{ mA}, V_{CE} = 10 \text{ V}^{(5)}$	100	300	
		$I_{\rm C}$ = 150 mA, $V_{\rm CE}$ = 1 V ⁽⁵⁾	50		1
		$I_{\rm C}$ = 500 mA, $V_{\rm CE}$ = 10 V ⁽⁵⁾	40		1
M	Collector-Emitter Saturation Voltage ⁽⁵⁾	I _C = 150 mA, I _B = 15 mA		0.3	v
V _{CE(sat)}		I _C = 500 mA, I _B = 50 mA		1.0	V
V	Base-Emitter Saturation Voltage ⁽⁵⁾	I _C = 150 mA, I _B = 15 mA	0.6	1.2	- V
V _{BE(sat)}	Base-Emilier Saturation voltage	I _C = 500 mA, I _B = 50 mA		2.0	
Small Signa	al Characteristics				
f _T	Current Gain Bandwidth Product	I _C = 20 mA, V _{CE} = 20 V, f = 100 MHz	300		MH
C _{obo}	Output Capacitance	$V_{CB} = 10 \text{ V}, I_{E} = 0, f = 1 \text{ MHz}$		8.0	pF
C _{ibo}	Input Capacitance	$V_{EB} = 0.5 V, I_{C} = 0, f = 1 MHz$		25	pF
rb'C _c	Collector Base Time Constant	I _C = 20 mA, V _{CB} = 20 V, f = 31.8 MHz		150	pS
NF	Noise Figure	$I_{C} = 100 \ \mu\text{A}, \ V_{CE} = 10 \ V,$ $R_{S} = 1.0 \ k\Omega, \ f = 1.0 \ k\text{Hz}$		4.0	dB
Re(h _{ie})	Real Part of Common-Emitter High Frequency Input Impedance	$I_{C} = 20 \text{ mA}, V_{CE} = 20 \text{ V},$ f = 300 MHz		60	Ω
Switching C	Characteristics				
t _d	Delay Time	V _{CC} = 30 V, V _{EB(off)} = 0.5 V,		10	ns
t _r	Rise Time	$I_{\rm C} = 150 \text{ mA}, I_{\rm B1} = 15 \text{ mA}$		25	ns
t _s	Storage Time	V _{CC} = 30 V, I _C = 150 mA,		225	ns
t _f	Fall Time	$I_{B1} = I_{B2} = 15 \text{ mA}$		60	ns

Note:

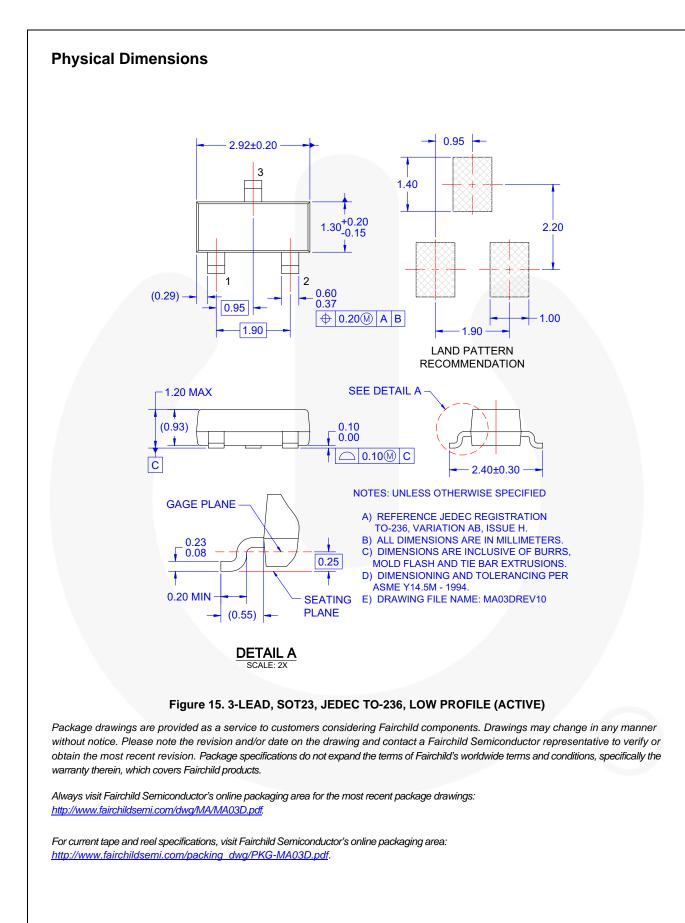
5. Pulse test: pulse width $\leq 300~\mu s,$ duty cycle $\leq 2.0\%.$



MMBT2222A / PZT2222A — NPN General-Purpose Amplifier



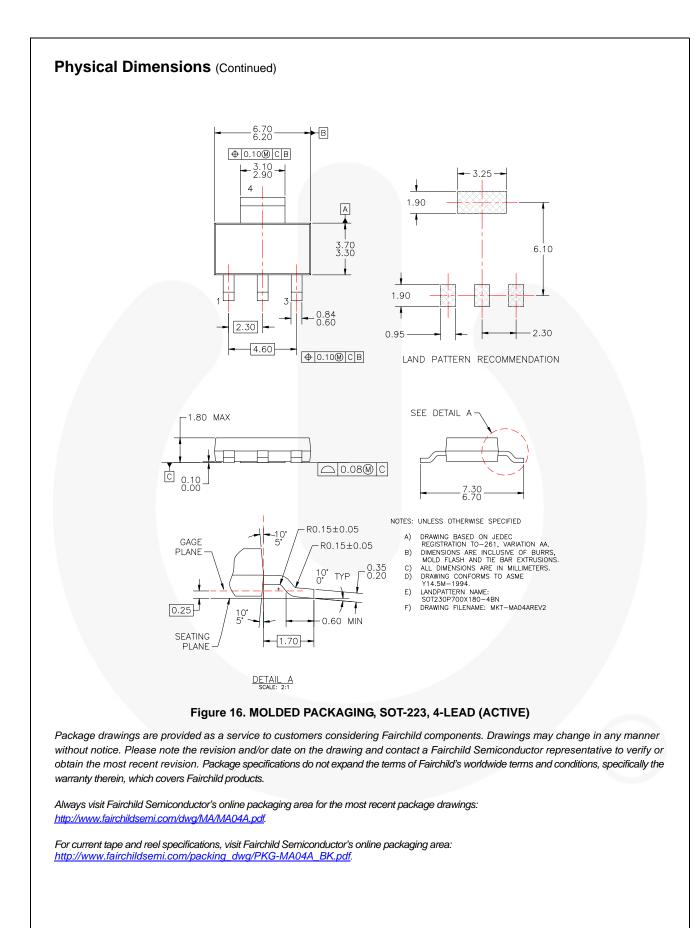
© 2004 Fairchild Semiconductor Corporation MMBT2222A / PZT2222A Rev. 1.1.0



MMBT2222A / PZT2222A

|

NPN General-Purpose Amplifie



MMBT2222A / PZT2222A

|

NPN General-Purpose Amplifie



TRADEMARKS

The following includes registered and unregistered trademarks and service marks, owned by Fairchild Semiconductor and/or its global subsidiaries, and is not intended to be an exhaustive list of all such trademarks.

AccuPower™ AX-CAP®, BitSiC™ Build it Now™ CorePLUS™ CorePOWER™ CROSSVOLT™ CTL™ Current Transfer Logic™ DEUXPEED® Dual Cool™ EcoSPARK[®] EfficientMax™ ESBC™ ® F Fairchild®

Fairchild[∞] Fairchild Semiconductor[®] FACT Quiet Series[™] FACT[®] FAST[®] FastvCore[™] FETBench[™] FPS[™] FRFET® Global Power Resource^{s™} GreenBridge™ Green FPS™ Green FPS™ e-Series™ Gmax™ GTO™ IntelliMAX™ **ISOPLANAR™** Making Small Speakers Sound Louder and Better™ MegaBuck™ MICROCOUPLER™ MicroFET™ MicroPak™ MicroPak2™ MillerDrive™ MotionMax™ mWSaver OptoHiT™ **OPTOLOGIC® OPTOPLANAR[®]**

F-PFS™

PowerTrench[®] PowerXS^T Programmable Active Droop™ **OFET** QS™ Quiet Series™ RapidConfigure™ \bigcirc Saving our world, 1mW/W/kW at a time™ SignalWise™ SmartMax™ SMART START™ Solutions for Your Success™ SPM[®] STEALTH™ SuperFET® SuperSOT™-3 SuperSOT™-6 SuperSOT™-8 SupreMOS[®] SyncFET™ Sync-Lock™

TinyBuck[®] TinyCalc™ TinyLogic[®] TINYOPTO™ TinyPower™ TinyPWM™ TinyWire™

TriFault Detect™

TinyBoost[®]

TRUECURRENT[®]* µSerDes™ SerDes[™]

TranSiC™

UHC[®] Ultra FRFET™ UniFET™ VCX™ VisualMax™ VoltagePlus™ XS™ 仙童™

* Trademarks of System General Corporation, used under license by Fairchild Semiconductor.

DISCLAIMER

FAIRCHILD SEMICONDUCTOR RESERVES THE RIGHT TO MAKE CHANGES WITHOUT FURTHER NOTICE TO ANY PRODUCTS HEREIN TO IMPROVE RELIABILITY, FUNCTION, OR DESIGN. FAIRCHILD DOES NOT ASSUME ANY LIABILITY ARISING OUT OF THE APPLICATION OR USE OF ANY PRODUCT OR CIRCUIT DESCRIBED HEREIN; NEITHER DOES IT CONVEY ANY LICENSE UNDER ITS PATENT RIGHTS, NOR THE RIGHTS OF OTHERS. THESE SPECIFICATIONS DO NOT EXPAND THE TERMS OF FAIRCHILD'S WORLDWIDE TERMS AND CONDITIONS, SPECIFICALLY THE WARRANTY THEREIN, WHICH COVERS THESE PRODUCTS.

LIFE SUPPORT POLICY

FAIRCHILD'S PRODUCTS ARE NOT AUTHORIZED FOR USE AS CRITICAL COMPONENTS IN LIFE SUPPORT DEVICES OR SYSTEMS WITHOUT THE EXPRESS WRITTEN APPROVAL OF FAIRCHILD SEMICONDUCTOR CORPORATION.

As used herein:

- Life support devices or systems are devices or systems which, (a) are
 intended for surgical implant into the body or (b) support or sustain
 life, and (c) whose failure to perform when properly used in
 accordance with instructions for use provided in the labeling, can be
 reasonably expected to result in a significant injury of the user.
- A critical component in any component of a life support, device, or system whose failure to perform can be reasonably expected to cause the failure of the life support device or system, or to affect its safety or effectiveness.

ANTI-COUNTERFEITING POLICY

Fairchild Semiconductor Corporation's Anti-Counterfeiting Policy. Fairchild's Anti-Counterfeiting Policy is also stated on our external website, www.fairchildsemi.com, under Sales Support.

Counterfeiting of semiconductor parts is a growing problem in the industry. All manufacturers of semiconductor products are experiencing counterfeiting of their parts. Customers who inadvertently purchase counterfeit parts experience many problems such as loss of brand reputation, substandard performance, failed applications, and increased cost of production and manufacturing delays. Fairchild is taking strong measures to protect ourselves and our customers from the proliferation of counterfeit parts. Fairchild strongly encourages customers to purchase Fairchild parts either directly from Fairchild or from Authorized Fairchild Distributors who are listed by country on our web page cited above. Products customers buy either from Fairchild directly or from Authorized Fairchild Distributors are genuine parts, have full traceability, meet Fairchild's quality standards for handling and storage and provide access to Fairchild's full range of up-to-date technical and product information. Fairchild and our Authorized Distributors will stand behind all warranties and will appropriately address any warranty issues that may arise. Fairchild will not provide any warranty coverage or other assistance for parts bought from Unauthorized Sources. Fairchild is committed to combat this global problem and encourage our customers to by buying direct or from authorized distributors.

PRODUCT STATUS DEFINITIONS

Definition of Terms

Datasheet Identification	Product Status	Definition
Advance Information	Formative / In Design	Datasheet contains the design specifications for product development. Specifications may change in any manner without notice.
Preliminary	First Production	Datasheet contains preliminary data; supplementary data will be published at a later date. Fairchild Semiconductor reserves the right to make changes at any time without notice to improve design.
No Identification Needed	Full Production	Datasheet contains final specifications. Fairchild Semiconductor reserves the right to make changes at any time without notice to improve the design.
Obsolete	Not In Production	Datasheet contains specifications on a product that is discontinued by Fairchild Semiconductor. The datasheet is for reference information only.
		Rev. 168

ON Semiconductor and are trademarks of Semiconductor Components Industries, LLC dba ON Semiconductor or its subsidiaries in the United States and/or other countries. ON Semiconductor owns the rights to a number of patents, trademarks, copyrights, trade secrets, and other intellectual property. A listing of ON Semiconductor's product/patent coverage may be accessed at <u>www.onsemi.com/site/pdf/Patent-Marking.pdf</u>. ON Semiconductor reserves the right to make changes without further notice to any products herein. ON Semiconductor makes no warranty, representation or guarantee regarding the suitability of its products for any particular purpose, nor does ON Semiconductor assume any liability arising out of the application or use of any product or circuit, and specifically disclaims any and all liability, including without limitation special, consequential or incidental damages. Buyer is responsible for its products and applications using ON Semiconductor products, including compliance with all laws, regulations and safety requirements or standards, regardless of any support or applications information provided by ON Semiconductor. "Typical" parameters which may be provided in ON Semiconductor data sheets and/or specifications can and do vary in different applications and actual performance may vary over time. All operating parameters, including "Typicals" must be validated for each customer application by customer's technical experts. ON Semiconductor does not convey any license under its patent rights of others. ON Semiconductor products are not designed, intended, or authorized for use as a critical component in life support systems or any FDA Class 3 medical devices or medical devices with a same or similar classification in a foreign jurisdiction or any devices intended for implantation in the human body. Should Buyer purchase or use ON Semiconductor has against all claims, costs, damages, and expenses, and reasonable attorney fees arising out of, directly or indirectly, any claim of personal injury or death ass

PUBLICATION ORDERING INFORMATION

LITERATURE FULFILLMENT:

Literature Distribution Center for ON Semiconductor 19521 E. 32nd Pkwy, Aurora, Colorado 80011 USA Phone: 303-675-2175 or 800-344-3860 Toll Free USA/Canada Fax: 303-675-2176 or 800-344-3867 Toll Free USA/Canada Email: orderlit@onsemi.com N. American Technical Support: 800–282–9855 Toll Free USA/Canada Europe, Middle East and Africa Technical Support: Phone: 421 33 790 2910

Japan Customer Focus Center Phone: 81-3-5817-1050 ON Semiconductor Website: www.onsemi.com

Order Literature: http://www.onsemi.com/orderlit

For additional information, please contact your local Sales Representative

© Semiconductor Components Industries, LLC