Resistive Product Solutions

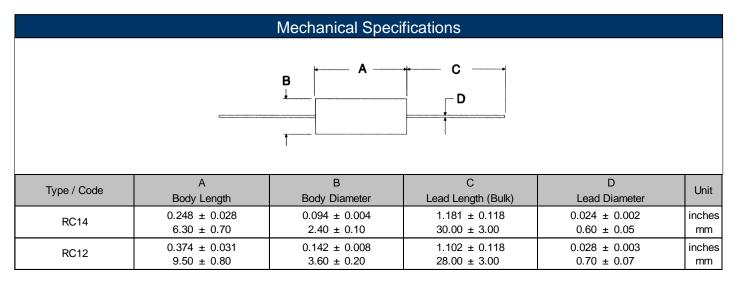
Features:

- Non-inductive design
- Molded body for package uniformity
- Ideal for pulse-load handling characteristics
- RoHS compliant / lead-free

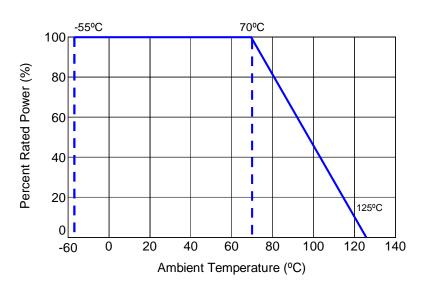


Electrical Specifications								
Type / Code	Power Rating (Watts) @ 70°C	Maximum Continuous Working Voltage ⁽¹⁾	Maximum Pulse Voltage	Dielectric Withstanding Voltage	Ohmic Range (Ω) and Tolerance			
					5%	10%		
RC14	0.25W	250V	400V	500V	2.2 - 5.6M	1 - 5.6M		
RC12	0.5W	350V	700V	700V	1 - 22M			

(1) Lesser of \sqrt{PR} or maximum working voltage.



Power Derating Curve:



Resistance Temperature Characteristics							
Resistance Range	-55°C	+105°C					
Under 1K	+2 to + 5	-4 to -2					
1K to 9.1K	+5 to +9	-5 to -3	Maximum % resistance change from				
10K to 91K	+8 to +11	-7 to -5	room temperature (+25°C) value				
100K to 910K	+10 to +14	-9 to -7					
1M to 10M	+13 to +20	-14 to -9]				

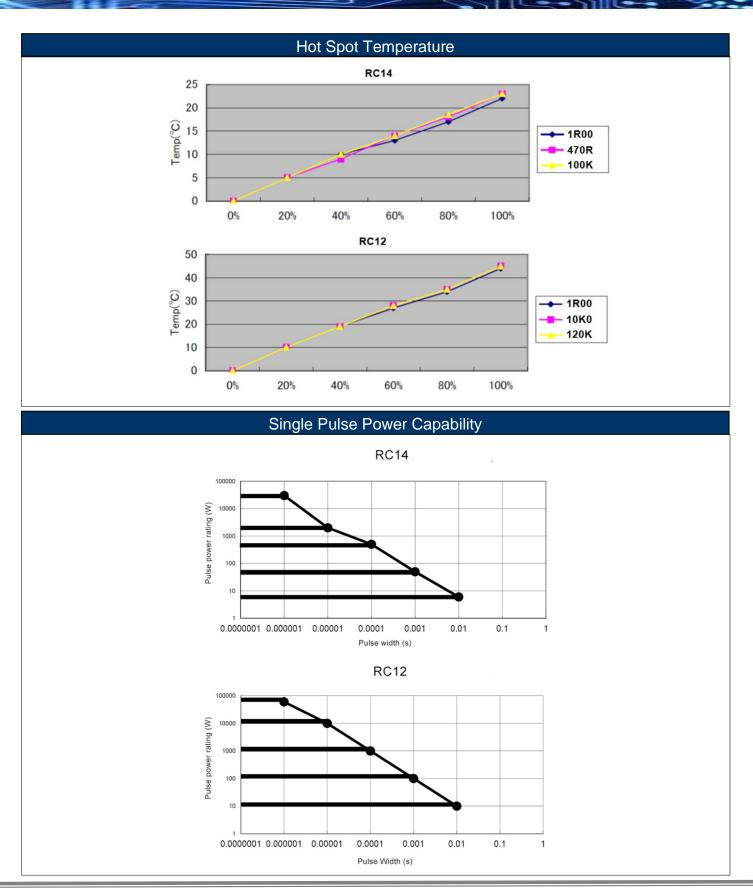
Performance Characteristics (JISC 5201 - 1:1998)						
Test Test Results		Test Method				
Voltage Proof	No breakdown or flashover	V-block method RC 1/4 100 VAC, 60 seconds RC 1/2 500 VAC, 60 seconds				
Overload	$\pm 2\%$ +0.05Ω No visible damage, legible markings	2.5 times the rated voltage or twice the limiting element voltage, whichever is less. Severe, 5 seconds.				
Termination Strength	Tensile: $\pm 2\% +0.05\Omega$. No visible damage Bending: $\pm 2\% +0.05\Omega$. No visible damage Torsion: $\pm 2\% +0.05\Omega$. No visible damage	10N for 5 - 10 seconds 5N, twice 180ºC, two rotations				
Solderability	In accordance with Clause 4.17.4.5	235⁰C, 5 seconds				
Resistance to Soldering Heat	$\pm 3\%$ +0.05Ω No visible damage, legible markings	After immersion into flux, the immersion into solder shall be carrie out 4mm from the body at 350°C for 3.5 seconds				
Temperature Shock ±2% +0.05Ω No visible damage.		5 cycles between -55°C to 125°C				
Climatic Sequence	±10% +0.5Ω	Dry/Damp heat: 12 +12 hour cycle, first cycle Cold/Damp heat: 12 + 12 hour cycle, remaining cycle D.C. load				
±10% +0.5Ω Damp Test, Steady State Insulation resistance: R ≥100M ohm. No visible damage, legible markings		40°C 95% relative humidity for 56 days, test a, b and c of Clause 4.24.2.1				
±10% +0.5Ω Endurance @ 70℃ Insulation resistance: R ≥1G ohm. No visible damage.		Rated voltage, 1.5 hours ON, 0.5 hours OFF at 70°C, 1,000 hours				
±10% +0.5Ω Endurance @ 125ºC Insulation resistance: R ≥1G ohm. No visible damage.		125⁰C, no load, 1,000 hours				

Operating Temperature Range: -55°C to +125°C

Reliability Test – Load Life in Moisture									
Criteria (%)		Load Ratio P/Pn (%)	Total Testing Time (Hrs)	Number of Fractures (pcs)	Failure RatioλλCL (60%)		Average Lifetime (60% reliability level) (Hrs)		
Δ R/R	±5	0	2.984 x 10 ⁶	6	0.201	0.244	4.098 x 10 ⁵		
		20	2.990 x 10 ⁶	4	0.134	0.176	5.682 x 10⁵		
		60	2.997 x 10 ⁶	2	0.067	0.104	9.615 x 10 ⁵		
		100	2.992 x 10 ⁶	3	0.1	0.139	7.194 x 10⁵		
		Total	1.196 x 10 ⁷	15	0.125	0.138	7.209 x 10 ⁵		
	±10	Total	1.2 x 10 ⁷	0	0.0055	0.0077	1.299 x 10 ⁷		

Stackpole Electronics, Inc.

Resistive Product Solutions



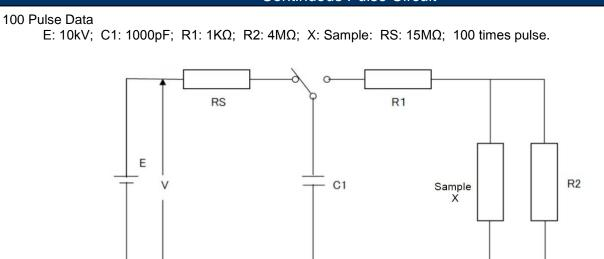
Rev Date: 03/08/2017

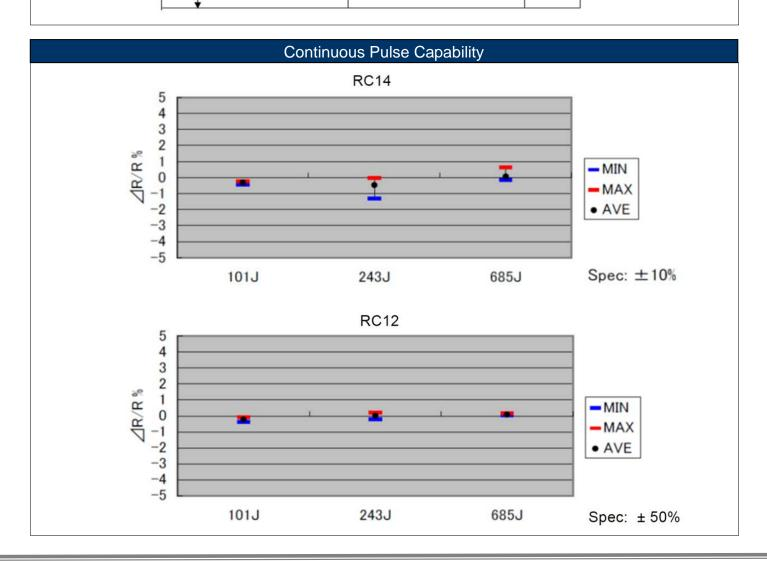
This specification may be changed at any time without prior notice Please confirm technical specifications before you order and/or use. www.seielect.com marketing@seielect.com

Stackpole Electronics, Inc.

Resistive Product Solutions

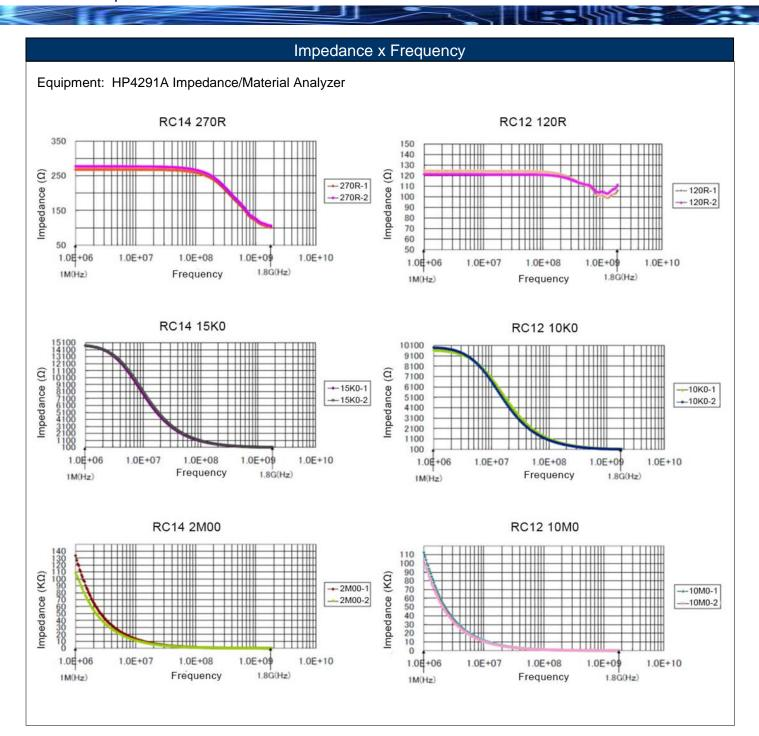
Continuous Pulse Circuit





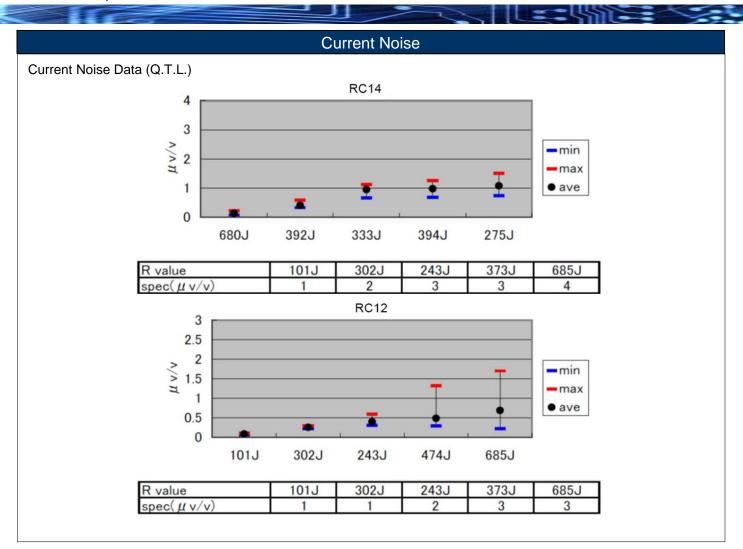
Stackpole Electronics, Inc.

Resistive Product Solutions

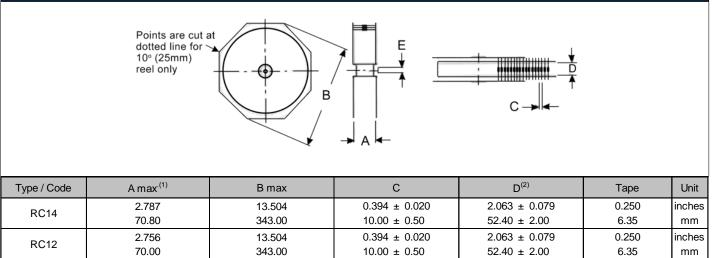


Stackpole Electronics, Inc.

Resistive Product Solutions



Packaging Specifications



Technical Guide:

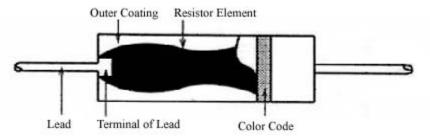
1.	Storage Conditions	S.
	Temperature:	5 to 35°C (40 to 95°F)
	Humidity:	25 – 60% relative humidity
	Term:	One year in poly-bag with desiccant. If parts are removed from the poly-bag,
		they should be used immediately or resealed in the bag.
	Environment:	Clean, dry environment, free of corrosive gases

2. Application precautions:

Lead forming:	Forming is recommended at least 2mm of farther from the base of the lead
Soldering:	Soldering is recommended at least 4mm or farther from the base of the lead

3. Washing:

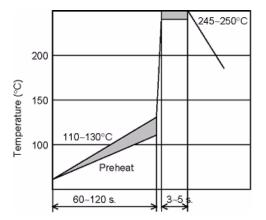
Carbon composition resistors are highly hygroscopic and changes in resistance value can occur if too much moisture is absorbed. For this reason it is recommended not to use water or water-soluble solvents to clean these components. Alcohol or hydrocarbon solvents are recommended for rinsing.



4. Soldering Recommendations:

Note: The conditions shown below are for reference. Please perform a mounting evaluation to assure compatibility.

a. Flow soldering (recommended profile for Sn and Sn/Pb solders)



 b. Soldering iron (recommended for Sn and Sn/Pb solders) Temperature of soldering tip: 300°C, duration: 10 sec. max.
Temperature of soldering tip: 350°C, duration: 3 sec. max.

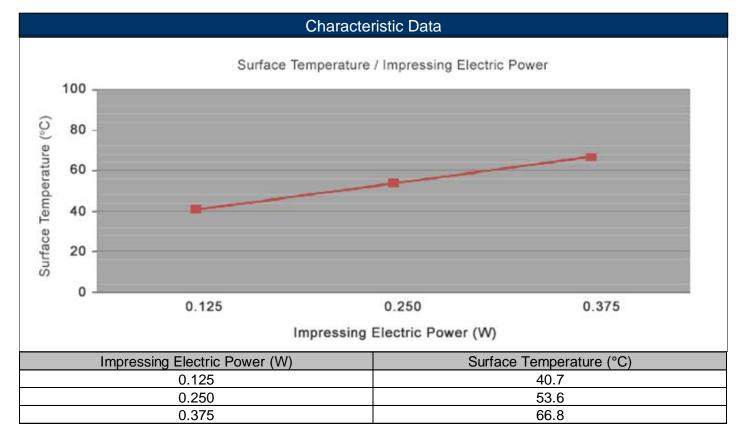
Other:

- 1. Evaluate and confirm the compatibility of your assembly process with this product.
- 2. Refer to the catalog, the product news, and the specifications for details on the RC series resistors.
- 3. If you have any questions, please contact our sales staff.

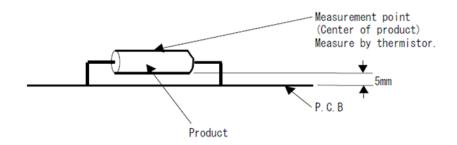
Resistive Product Solutions

Surface Temperature / Impressing Electric Power RC14 200KΩ ±5% (Rated Power: 0.25W)

Test Method Details					
Test Method Details					
Item Tested	Fixed carbon composition resistors (200KΩ)				
Characteristics Tested	Surface temperature of the product / Impressing electric power				
Results and Measure Condition	It refers to the following data.				



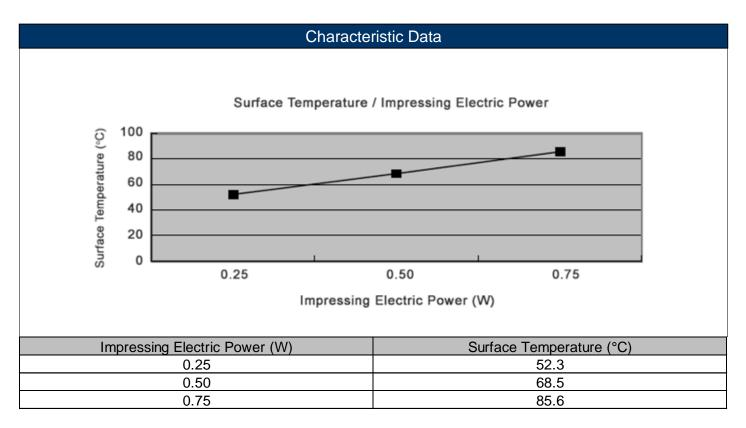
Measurement Condition:



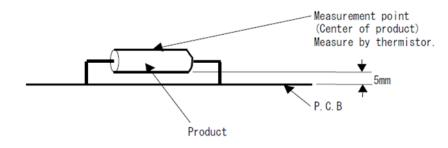
Resistive Product Solutions

Surface Temperature / Impressing Electric Power RC12 330K Ω ±5% (Rated Power: 0.5W)

Test Method Details					
Test Method Details					
Item Tested	Fixed carbon composition resistors (330K Ω)				
Characteristics Tested	Surface temperature of the product / Impressing electric power				
Results and Measure Condition	It refers to the following data.				



Measurement Condition:



RoHS Compliance

Stackpole Electronics has joined the worldwide effort to reduce the amount of lead in electronic components and to meet the various regulatory requirements now prevalent, such as the European Union's directive regarding "Restrictions on Hazardous Substances" (RoHS 2). As part of this ongoing program, we periodically update this document with the status regarding the availability of our compliant components. All our standard part numbers are compliant to EU Directive 2011/65/EU of the European Parliament.

RoHS Compliance Status								
Standard Product Series	Description	Package / Termination Type	Standard Series RoHS Compliant	Lead-Free Termination Composition	Lead-Free Mfg. Effective Date (Std Product Series)	Lead-Free Effective Date Code (YY/WW)		
RC	Carbon Composition Leaded Resistor	Axial	YES	100% Matte Sn	Jan-86	86/01		

"Conflict Metals" Commitment

We at Stackpole Electronics, Inc. are joined with our industry in opposing the use of metals mined in the "conflict region" of the Eastern Democratic Republic of the Congo (DRC) in our products. Recognizing that the supply chain for metals used in the electronics industry is very complex, we work closely with our own suppliers to verify to the extent possible that the materials and products we supply do not contain metals sourced from this conflict region. As such, we are in compliance with the requirements of Dodd-Frank Act regarding Conflict Minerals.

Compliance to "REACH"

We certify that all passive components supplied by Stackpole Electronics, Inc. are SVHC (Substances of Very High Concern) free and compliant with the requirements of EU Directive 1907/2006/EC, "The Registration, Evaluation, Authorization and Restriction of Chemicals", otherwise referred to as REACH. Contact us for complete list of REACH Substance Candidate List.

Environmental Policy

It is the policy of Stackpole Electronics, Inc. (SEI) to protect the environment in all localities in which we operate. We continually strive to improve our effect on the environment. We observe all applicable laws and regulations regarding the protection of our environment and all requests related to the environment to which we have agreed. We are committed to the prevention of all forms of pollution.

