

RS1501M THRU RS1507M

SINGLE-PHASE GLASS PASSIVATED SILICON BRIDGE RECTIFIER **VOLTAGE RANGE 50 to 1000 Volts CURRENT 15 Amperes**

FEATURES

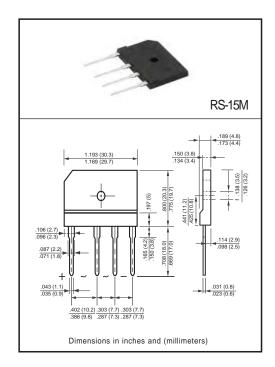
- * Low leakage
- * Low forward voltage
- * Surge overload rating: 250 amperes peak
- * Mounting position: Any
- * Ideal for printed circuit boards
- * High forward surge current capability

MECHANICAL DATA

- * Epoxy: Device has UL flammability classification 94V-O * UL list the recognized component directory,file #E94233

MAXIMUM RATINGS AND ELECTRICAL CHARACTERISTICS

Ratings at 25 °C ambient temperature unless otherwise specified. resistive or inductive load.



MAXIMUM RATINGS•(@ TA=25 °C unless otherwise noted)

RATINGS	SYMBOL	RS1501M	RS1502M	RS1503M	RS1504M	RS1505M	RS1506M	RS1507M	UNITS
Maximum Recurrent Peak Reverse Voltage	V _{RRM}	50	100	200	400	600	800	1000	Volts
Maximum RMS Voltage	V _{RMS}	35	70	140	280	420	560	700	Volts
Maximum DC Blocking Voltage	V _{DC}	50	100	200	400	600	800	1000	Volts
Maximum Average Forward Rectified Current at T _C = 100°C	lo	15					Amps		
Peak Forward Surge Current 8.3 ms single half sine-wave superimposed on rated load (JEDEC method)	I _{FSM}	250					Amps		
Typical Current Squared Time	I ² T	259.3				A ² S			
Insulation voltage	Viso	3000					Volts		
Typical Thermal Resistance (Note 1)	R _{OJC}	1.5							°C/W
Typical Thermal Nesistance (Note 1)	$R_{\Theta JA}$	22						J , W	
Operating and Storage Temperature Range	TJ, TSTG	-55 to + 150						°C	

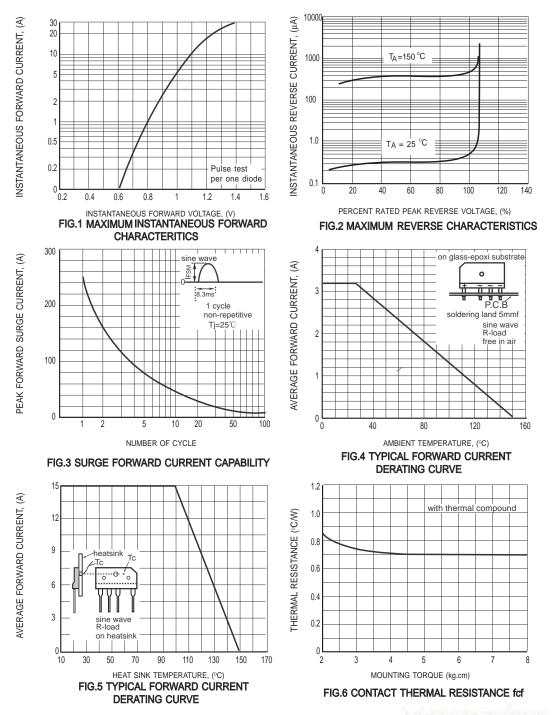
ELECTRICAL CHARACTERISTICS(@TA=25 °C unless otherwise noted)

CHARACTERISTI	SYMBOL	RS1501M	RS1502M	RS1503M	RS1504M	RS1505M	RS1506M	RS1507M	UNITS	
Maximum Instantaneous Forward Vo	V _F	1.05						Volts		
Maximum DC Reverse Current	@T _A = 25°C	ln.	0.5							
at Rated DC Blocking Voltage	@T _A = 150°C	iR.	500						uAmps	

NOTES: 1.Thermal Resistance: Heat-sink case mounted or if PCB mounted. 2. " ROHS compliant"

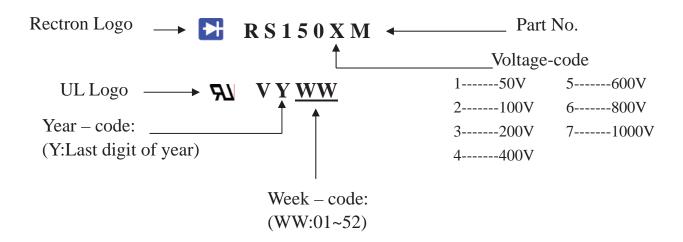
2019-06

RATINGANDCHARACTERISTICSCURVES(RS1501M THRU RS1507M)





Marking Description





PACKAGING OF DIODE AND BRIDGE RECTIFIERS

BULK PACK

PACKAGE	PACKING CODE	EA PER BOX	INNER BOX SIZE (mm)	CARTON SIZE (mm)	EA PER CARTON	GROSS WEIGHT(Kg)
RS-15M	-B	300	230*190*46	410*243*157	1,800	13.37

eg(TYPE):RS1507M-B

TUBE PACK

PACKAGE	PACKING CODE	EA PER BOX	INNER BOX SIZE (mm)	CARTON SIZE (mm)	EA PER CARTON	WEIGHT(Kg)
RS-15M	-C	600	490*135*110	510*293*131	1,200	13.12

eg(TYPE):RS1507M-C



DISCLAIMER NOTICE

Rectron Inc reserves the right to make changes without notice to any product specification herein, to make corrections, modifications, enhancements or other changes. Rectron Inc or anyone on its behalf assumes no responsibility or liability for any errors or inaccuracies. Data sheet specifications and its information contained are intended to provide a product description only. "Typical" parameters which may be included on RECTRON data sheets and/ or specifications can and do vary in different applications and actual performance may vary over time. Rectron Inc does not assume any liability arising out of the application or use of any product or circuit.

Rectron products are not designed, intended or authorized for use in medical, life-saving implant or other applications intended for life-sustaining or other related applications where a failure or malfunction of component or circuitry may directly or indirectly cause injury or threaten a life without expressed written approval of Rectron Inc. Customers using or selling Rectron components for use in such applications do so at their own risk and shall agree to fully indemnify Rectron Inc and its subsidiaries harmless against all claims, damages and expenditures.

